# Forsyth Barr New Zealand Equities Fund Forsyth Barr Investment Funds Fund Update as at 30 September 2020

This fund update was first made publicly available on 28 October 2020.

## What is the purpose of this update?

This document tells you how the Forsyth Barr New Zealand Equities Fund has performed and what fees were charged. The document will help you to compare the fund with other funds. Forsyth Barr Investment Management Limited prepared this update in accordance with the Financial Markets Conduct Act 2013. This information is not audited and may be updated.

# Description of this fund

The Forsyth Barr New Zealand Equities Fund invests in selected New Zealand shares. We aim for positive long-term returns. These kinds of investments will typically have high levels of movement up and down in value.

Total value of the fund	\$61,556,104
The date the fund started	26 June 2008

#### What are the risks of investing?

Risk indicator for Forsyth Barr New Zealand Equities Fund:



The risk indicator is rated from 1 (low) to 7 (high). The rating reflects how much the value of the fund's assets goes up and down. A higher risk generally means higher potential returns over time, but more ups and downs along the way.

To help you clarify your own attitude to risk, you can seek financial advice or work out your risk profile at www.sorted.org.nz/tools/investor-kickstarter.

Note that even the lowest category does not mean a risk-free investment, and there are other risks that are not captured by this rating.

This risk indicator is not a guarantee of a fund's future performance. The risk indicator is based on the returns data for the five years to 30 September 2020. While risk indicators are usually relatively stable, they do shift from time to time. The risk indicator will continue to be updated in future fund updates.

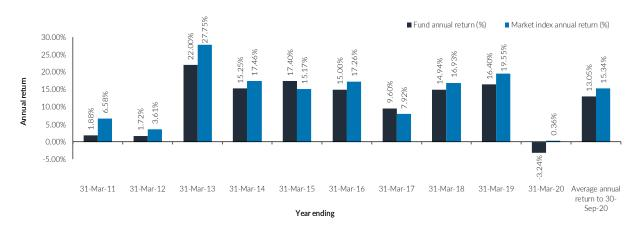
See the Product Disclosure Statement (PDS) for more information about the risks associated with investing in this fund.

#### How has the fund performed?

	Average over past 5 years	Past year
Annual return (after deductions for charges and tax)	14.39%	5.33%
Annual return (after deductions for charges but before tax)	15.47%	5.99%
Market index annual return (reflects no deduction for charges and tax)	17.18%	8.26%

The market index return is based on the S&P/NZX 50 Gross with Imputation Index. Additional information about the market index is available on the Forsyth Barr Investment Funds' entry on the offer register at www.business.govt.nz/disclose.





This shows the return after fund charges and tax for each of the last 10 years ending 31 March. The last bar shows the average annual return for the last 10 years, up to 30 September 2020.

Important: This does not tell you how the fund will perform in the future.

Returns in this update are after tax at the highest prescribed investor rate (PIR) of tax for an individual New Zealand resident. Your tax may be lower.

# What fees are investors charged?

Investors in the Forsyth Barr New Zealand Equities Fund are charged fund charges. In the year to 31 March 2020 these were:

1.33%
1.33%
1.28%
0.05%
0.00%
Dollar amount per investor
\$0.00

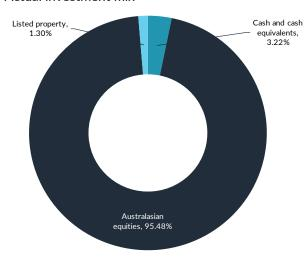
Investors are not currently charged any other fees. See the PDS for more information about fees. Small differences in fees and charges can have a big impact on your investment over the long term.

#### Example of how this applies to an investor

Jane had \$10,000 in the fund at the start of the year and did not make any further contributions. At the end of the year, Jane received a return after fund charges were deducted but before tax of \$599 (that is 5.99% of her initial \$10,000). This gives Jane a total return after tax of \$533 for the year.

This shows the types of assets that the fund invests in.

#### Actual investment mix



# Target investment mix

Cash and cash equivalents	5.00%
New Zealand fixed interest	0.00%
International fixed interest	0.00%
Australasian equities	85.00%
International equities	0.00%
Listed property	10.00%
Unlisted property	0.00%
Commodities	0.00%
Other	0.00%

Top 10 investments

	Name	Percentage of fund net assets	Туре	Country	Credit rating (if applicable)
1	The a2 Milk Company Limited	10.90%	Australasian equities	New Zealand	
2	Fisher & Paykel Healthcare Corporation Limited	10.42%	Australasian equities	New Zealand	
3	Spark New Zealand Limited	7.79%	Australasian equities	New Zealand	
4	Contact Energy Limited	6.10%	Australasian equities	New Zealand	
5	Infratil Limited	5.68%	Australasian equities	New Zealand	
6	Meridian Energy Limited	5.35%	Australasian equities	New Zealand	
7	Ebos Group Limited	4.84%	Australasian equities	New Zealand	
8	Z Energy Limited	4.02%	Australasian equities	New Zealand	
9	Mainfreight Limited	3.82%	Australasian equities	New Zealand	
10	Chorus Limited	3.28%	Australasian equities	New Zealand	

The top 10 investments make up 62.20% of the fund.

Name	Current position	Time in current position	Previous or other current position	Time in previous or other current position
Kevin Stirrat	Director/Strategy, Wealth Management Research, Forsyth Barr Limited	1 year and 2 months <sup>2</sup>	Head of Investment Strategy, Forsyth Barr Limited	13 years and 11 months
Craig Alexander	Co-Head of Funds Management, Forsyth Barr Limited	7 years and 3 months <sup>2</sup>	Head of Fixed Interest, Tower Investments	5 years and 2 months
Jason Lindsay	Co-Head of Funds Management, Forsyth Barr Limited	1 year and 0 months <sup>2</sup>	Portfolio Manager Australasian Listed Infrastructure, ACC	6 years and 2 months
Rob Mercer	Director/Equities, Wealth Management Research, Forsyth Barr Limited	1 year and 2 months <sup>2</sup>	Head of Private Wealth Research, Forsyth Barr Limited	7 years and 2 months
Neil Paviour-Smith	Director	12 years and 7 months <sup>2</sup>	Managing Director, Forsyth Barr Limited (current)	19 years and 9 months

# **Further information**

You can also obtain this information, the PDS for the Forsyth Barr Investment Funds, and some additional information from the offer register at www.business.govt.nz/disclose.

<sup>&</sup>lt;sup>1</sup> Including GST.

<sup>&</sup>lt;sup>2</sup> These personnel are employees of Forsyth Barr Limited, which carries out investment management and daily administration of the Forsyth Barr Investment Funds (and is an authorised body under our licence as a manager of registered schemes).

# Forsyth Barr Australian Equities Fund Forsyth Barr Investment Funds Fund Update as at 30 September 2020

This fund update was first made publicly available on 28 October 2020.

# What is the purpose of this update?

This document tells you how the Forsyth Barr Australian Equities Fund has performed and what fees were charged. The document will help you to compare the fund with other funds. Forsyth Barr Investment Management Limited prepared this update in accordance with the Financial Markets Conduct Act 2013. This information is not audited and may be updated.

## Description of this fund

The Forsyth Barr Australian Equities Fund invests in selected Australian shares. We aim for positive long-term returns. These kinds of investments will typically have very high levels of movement up and down in value.

Total value of the fund	\$39,301,918
The date the fund started	26 June 2008

## What are the risks of investing?

Risk indicator for Forsyth Barr Australian Equities Fund:

Lower risk

Higher risk



Potentially lower returns

Potentially higher returns

The risk indicator is rated from 1 (low) to 7 (high). The rating reflects how much the value of the fund's assets goes up and down. A higher risk generally means higher potential returns over time, but more ups and downs along the way.

To help you clarify your own attitude to risk, you can seek financial advice or work out your risk profile at www.sorted.org.nz/tools/investor-kickstarter.

Note that even the lowest category does not mean a risk-free investment, and there are other risks that are not captured by this rating.

This risk indicator is not a guarantee of a fund's future performance. The risk indicator is based on the returns data for the five years to 30 September 2020. While risk indicators are usually relatively stable, they do shift from time to time. The risk indicator will continue to be updated in future fund updates.

See the Product Disclosure Statement (PDS) for more information about the risks associated with investing in this fund.

#### How has the fund performed?

	Average over past 5 years	Past year
Annual return (after deductions for charges and tax)	4.15%	-9.57%
Annual return (after deductions for charges but before tax)	5.01%	-9.11%
Market index annual return (reflects no deduction for charges and tax)	7.40%	-9.67%

The market index return is based on the S&P/ASX 200 Accumulation Index, 50% hedged to the New Zealand dollar. Additional information about the market index is available on the Forsyth Barr Investment Funds' entry on the offer register at www.business.govt.nz/disclose.



This shows the return after fund charges and tax for each of the last 10 years ending 31 March. The last bar shows the average annual return for the last 10 years, up to 30 September 2020.

Important: This does not tell you how the fund will perform in the future.

Returns in this update are after tax at the highest prescribed investor rate (PIR) of tax for an individual New Zealand resident. Your tax may be lower.

## What fees are investors charged?

Investors in the Forsyth Barr Australian Equities Fund are charged fund charges. In the year to 31 March 2020 these were:

	% of net asset value <sup>1</sup>
Total fund charges	1.33%
Which are made up of:	
Total management and administration charges including	1.33%
Manager's basic fee	1.28%
Other management and administration charges	0.05%
Total performance-based fees	0.00%
	Dollar amount per investor
Other charges	\$0.00

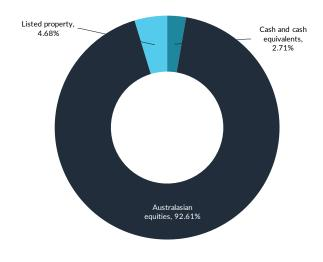
Investors are not currently charged any other fees. See the PDS for more information about fees. Small differences in fees and charges can have a big impact on your investment over the long term.

#### Example of how this applies to an investor

Jane had \$10,000 in the fund at the start of the year and did not make any further contributions. At the end of the year, Jane incurred a loss after fund charges were deducted but before tax of \$911 (that is -9.11% of her initial \$10,000). This gives Jane a total loss after tax of \$957 for the year.

This shows the types of assets that the fund invests in.

#### Actual investment mix



#### Target investment mix

Cash and cash equivalents	5.00%
New Zealand fixed interest	0.00%
International fixed interest	0.00%
Australasian equities	85.00%
International equities	0.00%
Listed property	10.00%
Unlisted property	0.00%
Commodities	0.00%
Other	0.00%

Top 10 investments

	Name	Percentage of fund net assets	Туре	Country	Credit rating (if applicable)
1	CSL Limited	10.14%	Australasian equities	Australia	
2	BHP Group Limited	6.88%	Australasian equities	Australia	
3	Commonwealth Bank of Australia Limited	5.13%	Australasian equities	Australia	
4	Westpac Banking Corporation Ltd	4.48%	Australasian equities	Australia	
5	National Australia Bank Limited	3.68%	Australasian equities	Australia	
6	ANZ transactional bank account	3.52%	Cash and cash equivalents	New Zealand	AA-
7	Wesfarmers Limited	3.37%	Australasian equities	Australia	
8	Telstra Corp	3.34%	Australasian equities	Australia	
9	Woolworths Ltd	3.17%	Australasian equities	Australia	
10	Downer EDI Limited	2.97%	Australasian equities	Australia	

The top 10 investments make up 46.68% of the fund.

We actively manage the fund's foreign currency exposures. As at 30 September 2020, these exposures represented 96.48% of the value of the fund. After allowing for foreign currency hedges in place, 62.47% of the value of the fund was unhedged and exposed to foreign currency risk.

Name	Current position	Time in current position	Previous or other current position	Time in previous or other current position
Kevin Stirrat	Director/Strategy, Wealth Management Research, Forsyth Barr Limited	1 year and 2 months <sup>2</sup>	Head of Investment Strategy, Forsyth Barr Limited	13 years and 11 months
Craig Alexander	Co-Head of Funds Management, Forsyth Barr Limited	7 years and 3 months <sup>2</sup>	Head of Fixed Interest, Tower Investments	5 years and 2 months
Jason Lindsay	Co-Head of Funds Management, Forsyth Barr Limited	1 year and 0 months <sup>2</sup>	Portfolio Manager Australasian Listed Infrastructure, ACC	6 years and 2 months
Rob Mercer	Director/Equities, Wealth Management Research, Forsyth Barr Limited	1 year and 2 months <sup>2</sup>	Head of Private Wealth Research, Forsyth Barr Limited	7 years and 2 months
Neil Paviour-Smith	Director	12 years and 7 months <sup>2</sup>	Managing Director, Forsyth Barr Limited (current)	19 years and 9 months

# Further information

You can also obtain this information, the PDS for the Forsyth Barr Investment Funds, and some additional information from the offer register at www.business.govt.nz/disclose.

<sup>&</sup>lt;sup>1</sup> Including GST.

<sup>&</sup>lt;sup>2</sup> These personnel are employees of Forsyth Barr Limited, which carries out investment management and daily administration of the Forsyth Barr Investment Funds (and is an authorised body under our licence as a manager of registered schemes).

# Forsyth Barr Listed Property Fund

# Forsyth Barr Investment Funds Fund Update as at 30 September 2020

This fund update was first made publicly available on 28 October 2020.

# What is the purpose of this update?

This document tells you how the Forsyth Barr Listed Property Fund has performed and what fees were charged. The document will help you to compare the fund with other funds. Forsyth Barr Investment Management Limited prepared this update in accordance with the Financial Markets Conduct Act 2013. This information is not audited and may be updated.

## Description of this fund

The Forsyth Barr Listed Property Fund invests in selected listed property vehicles. We aim for positive long-term returns. These kinds of investments will typically have high levels of movement up and down in value.

Total value of the fund	\$26,158,948
The date the fund started	26 June 2008

# What are the risks of investing?

Risk indicator for Forsyth Barr Listed Property Fund:



The risk indicator is rated from 1 (low) to 7 (high). The rating reflects how much the value of the fund's assets goes up and down. A higher risk generally means higher potential returns over time, but more ups and downs along the way.

To help you clarify your own attitude to risk, you can seek financial advice or work out your risk profile at www.sorted.org.nz/tools/investor-kickstarter.

Note that even the lowest category does not mean a risk-free investment, and there are other risks that are not captured by this rating.

This risk indicator is not a guarantee of a fund's future performance. The risk indicator is based on the returns data for the five years to 30 September 2020. While risk indicators are usually relatively stable, they do shift from time to time. The risk indicator will continue to be updated in future fund updates.

See the Product Disclosure Statement (PDS) for more information about the risks associated with investing in this fund.

#### How has the fund performed?

	Average over past 5 years	Past year
Annual return (after deductions for charges and tax)	10.27%	-3.91%
Annual return (after deductions for charges but before tax)	10.83%	-3.65%
Market index annual return (reflects no deduction for charges and tax)	12.92%	-3.75%

The market index return is based on the S&P/NZX All Real Estate Gross with Imputation Index. Additional information about the market index is available on the Forsyth Barr Investment Funds' entry on the offer register at www.business.govt.nz/disclose.





This shows the return after fund charges and tax for each of the last 10 years ending 31 March. The last bar shows the average annual return for the last 10 years, up to 30 September 2020.

Important: This does not tell you how the fund will perform in the future.

Returns in this update are after tax at the highest prescribed investor rate (PIR) of tax for an individual New Zealand resident. Your tax may be lower.

# What fees are investors charged?

Investors in the Forsyth Barr Listed Property Fund are charged fund charges. In the year to 31 March 2020 these were:

	% of net asset value <sup>1</sup>
Total fund charges	1.33%
Which are made up of:	
Total management and administration charges including	1.33%
Manager's basic fee	1.28%
Other management and administration charges	0.05%
Total performance-based fees	0.00%
	Dollar amount per investor
Other charges	\$0.00

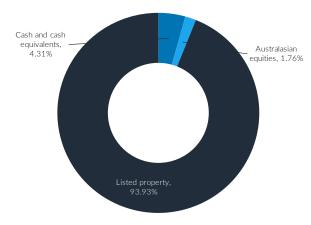
Investors are not currently charged any other fees. See the PDS for more information about fees. Small differences in fees and charges can have a big impact on your investment over the long term.

## Example of how this applies to an investor

Jane had \$10,000 in the fund at the start of the year and did not make any further contributions. At the end of the year, Jane incurred a loss after fund charges were deducted but before tax of \$365 (that is -3.65% of her initial \$10,000). This gives Jane a total loss after tax of \$391 for the year.

This shows the types of assets that the fund invests in.

#### Actual investment mix



#### Target investment mix

Cash and cash equivalents	5.00%
New Zealand fixed interest	0.00%
International fixed interest	0.00%
Australasian equities	20.00%
International equities	5.00%
Listed property	70.00%
Unlisted property	0.00%
Commodities	0.00%
Other	0.00%

Top 10 investments

	Name	Percentage of fund net assets	Туре	Country	Credit rating (if applicable)
1	Goodman Property Trust	18.01%	Listed property	New Zealand	
2	Precinct Properties New Zealand Limited	13.50%	Listed property	New Zealand	
3	Kiwi Property Group Limited	13.13%	Listed property	New Zealand	
4	Property For Industry Limited	9.58%	Listed property	New Zealand	
5	Vital Healthcare Property Trust	8.11%	Listed property	New Zealand	
6	Stride Property Group	7.19%	Listed property	New Zealand	
7	Argosy Property Limited	7.05%	Listed property	New Zealand	
8	Investore Property Limited	4.54%	Listed property	New Zealand	
9	ANZ transactional bank account	4.06%	Cash and cash equivalents	New Zealand	AA-
10	Asset Plus Limited	2.67%	Listed property	New Zealand	

The top 10 investments make up 87.84% of the fund.

We actively manage the fund's foreign currency exposures. As at 30 September 2020, these exposures represented 10.39% of the value of the fund and were unhedged.

Name	Current position	Time in current position	Previous or other current position	Time in previous or other current position
Kevin Stirrat	Director/Strategy, Wealth Management Research, Forsyth Barr Limited	1 year and 2 months <sup>2</sup>	Head of Investment Strategy, Forsyth Barr Limited	13 years and 11 months
Craig Alexander	Co-Head of Funds Management, Forsyth Barr Limited	7 years and 3 months <sup>2</sup>	Head of Fixed Interest, Tower Investments	5 years and 2 months
Jason Lindsay	Co-Head of Funds Management, Forsyth Barr Limited	1 year and 0 months <sup>2</sup>	Portfolio Manager Australasian Listed Infrastructure, ACC	6 years and 2 months
Rob Mercer	Director/Equities, Wealth Management Research, Forsyth Barr Limited	1 year and 2 months <sup>2</sup>	Head of Private Wealth Research, Forsyth Barr Limited	7 years and 2 months
Neil Paviour-Smith	Director	12 years and 7 months <sup>2</sup>	Managing Director, Forsyth Barr Limited (current)	19 years and 9 months

# **Further information**

You can also obtain this information, the PDS for the Forsyth Barr Investment Funds, and some additional information from the offer register at www.business.govt.nz/disclose.

<sup>&</sup>lt;sup>1</sup> Including GST.

<sup>&</sup>lt;sup>2</sup> These personnel are employees of Forsyth Barr Limited, which carries out investment management and daily administration of the Forsyth Barr Investment Funds (and is an authorised body under our licence as a manager of registered schemes).

# Forsyth Barr Global Equities Fund Forsyth Barr Investment Funds Fund Update as at 30 September 2020

This fund update was first made publicly available on 28 October 2020.

## What is the purpose of this update?

This document tells you how the Forsyth Barr Global Equities Fund has performed and what fees were charged. The document will help you to compare the fund with other funds. Forsyth Barr Investment Management Limited prepared this update in accordance with the Financial Markets Conduct Act 2013. This information is not audited and may be updated.

#### Description of this fund

The Forsyth Barr Global Equities Fund invests in selected international shares. We aim for positive long-term returns. These kinds of investments will typically have very high levels of movement up and down in value.

Total value of the fund	\$ 75,378,194
The date the fund started	26 June 2008

#### What are the risks of investing?

Risk indicator for Forsyth Barr Global Equities Fund:



The risk indicator is rated from 1 (low) to 7 (high). The rating reflects how much the value of the fund's assets goes up and down. A higher risk generally means higher potential returns over time, but more ups and downs along the way.

To help you clarify your own attitude to risk, you can seek financial advice or work out your risk profile at www.sorted.org.nz/tools/investor-kickstarter.

Note that even the lowest category does not mean a risk-free investment, and there are other risks that are not captured by this rating.

This risk indicator is not a guarantee of a fund's future performance. The risk indicator is based on the returns data for the five years to 30 September 2020. While risk indicators are usually relatively stable, they do shift from time to time. The risk indicator will continue to be updated in future fund updates.

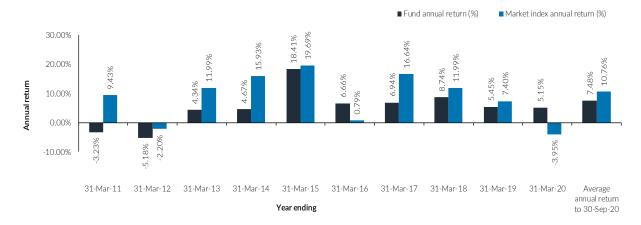
See the Product Disclosure Statement (PDS) for more information about the risks associated with investing in this fund.

# How has the fund performed?

	Average over past 5 years	Past year
Annual return (after deductions for charges and tax)	8.03%	14.00%
Annual return (after deductions for charges but before tax)	8.92%	15.14%
Market index annual return (reflects no deduction for charges and tax)	10.58%	7.25%

The market index return is based on the MSCI ACWI Net Total Return Index, 50% hedged to the New Zealand dollar. Additional information about the market index is available on the Forsyth Barr Investment Funds' entry on the offer register at www.business.govt.nz/disclose.





This shows the return after fund charges and tax for each of the last 10 years ending 31 March. The last bar shows the average annual return for the last 10 years, up to 30 September 2020.

Important: This does not tell you how the fund will perform in the future.

Returns in this update are after tax at the highest prescribed investor rate (PIR) of tax for an individual New Zealand resident. Your tax may be lower.

## What fees are investors charged?

Investors in the Forsyth Barr Global Equities Fund are charged fund charges. In the year to 31 March 2020 these were:

	% of net asset value <sup>1</sup>
Total fund charges	1.58%
Which are made up of:	
Total management and administration charges including	1.58%
Manager's basic fee	1.53%
Other management and administration charges	0.05%
Total performance-based fees	0.00%
	Dollar amount per investor
Other charges	\$0.00

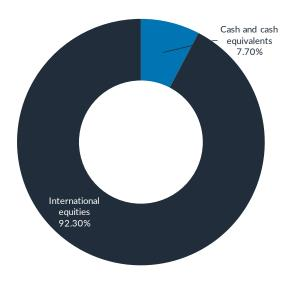
Investors are not currently charged any other fees. See the PDS for more information about fees. Small differences in fees and charges can have a big impact on your investment over the long term.

#### Example of how this applies to an investor

Jane had \$10,000 in the fund at the start of the year and did not make any further contributions. At the end of the year, Jane received a return after fund charges were deducted but before tax of \$1,514 (that is 15.14% of her initial \$10,000). This gives Jane a total return after tax of \$1,400 for the year.

This shows the types of assets that the fund invests in.

#### Actual investment mix



#### Target investment mix

10.00%
0.00%
0.00%
0.00%
90.00%
0.00%
0.00%
0.00%
0.00%

Top 10 investments

	Name	Percentage of fund net assets	Туре	Country	Credit rating (if applicable)
1	ANZ transactional bank account	4.99%	Cash and cash equivalents	New Zealand	AA-
2	NIKE, Inc.	4.73%	International equities	United States	
3	Alphabet Inc Class A	4.65%	International equities	United States	
4	Comcast Corp Class A	4.49%	International equities	United States	
5	Takeda Pharmaceutical Co Limited	4.27%	International equities	Japan	
6	Apple Inc.	3.88%	International equities	United States	
7	Visa Inc Class A Shares	3.59%	International equities	United States	
8	Amazon.com, Inc.	3.51%	International equities	United States	
9	LVMH Moet Hennessy- Louis Vuitton	3.24%	International equities	France	
10	Medtronic Inc.	3.17%	International equities	United States	

The top 10 investments make up 40.52% of the fund.

We actively manage the fund's foreign currency exposures. As at 30 September 2020, these exposures represented 95.01% of the value of the fund. After allowing for foreign currency hedges in place, 77.01% of the value of the fund was unhedged and exposed to foreign currency risk.

Name	Current position	Time in current position	Previous or other current position	Time in previous or other current position
Kevin Stirrat	Director/Strategy, Wealth Management Research, Forsyth Barr Limited	1 year and 2 months <sup>2</sup>	Head of Investment Strategy, Forsyth Barr Limited	13 years and 11 months
Craig Alexander	Co-Head of Funds Management, Forsyth Barr Limited	7 years and 3 months <sup>2</sup>	Head of Fixed Interest, Tower Investments	5 years and 2 months
Jason Lindsay	Co-Head of Funds Management, Forsyth Barr Limited	1 year and 0 months <sup>2</sup>	Portfolio Manager Australasian Listed Infrastructure, ACC	6 years and 2 months
Rob Mercer	Director/Equities, Wealth Management Research, Forsyth Barr Limited	1 year and 2 months <sup>2</sup>	Head of Private Wealth Research, Forsyth Barr Limited	7 years and 2 months
Neil Paviour-Smith	Director	12 years and 7 months <sup>2</sup>	Managing Director, Forsyth Barr Limited (current)	19 years and 9 months

# Further information

You can also obtain this information, the PDS for the Forsyth Barr Investment Funds, and some additional information from the offer register at www.business.govt.nz/disclose.

<sup>&</sup>lt;sup>1</sup> Including GST.

<sup>&</sup>lt;sup>2</sup> These personnel are employees of Forsyth Barr Limited, which carries out investment management and daily administration of the Forsyth Barr Investment Funds (and is an authorised body under our licence as a manager of registered schemes).

# Forsyth Barr Premium Yield Fund Forsyth Barr Investment Funds Fund Update as at 30 September 2020

This fund update was first made publicly available on 28 October 2020.

## What is the purpose of this update?

This document tells you how the Forsyth Barr Premium Yield Fund has performed and what fees were charged. The document will help you to compare the fund with other funds. Forsyth Barr Investment Management Limited prepared this update in accordance with the Financial Markets Conduct Act 2013. This information is not audited and may be updated.

## Description of this fund

The Forsyth Barr Premium Yield Fund invests in selected New Zealand and international fixed interest assets; typically, the fund is close to fully invested in New Zealand fixed interest assets. We aim for positive long-term returns. These kinds of investments will typically have low levels of movement up and down in value.

Total value of the fund	\$202,202,058
The date the fund started	26 June 2008

# What are the risks of investing?

Risk indicator for Forsyth Barr Premium Yield Fund:

Lower risk
Higher risk



Potentially lower returns

Potentially higher returns

The risk indicator is rated from 1 (low) to 7 (high). The rating reflects how much the value of the fund's assets goes up and down. A higher risk generally means higher potential returns over time, but more ups and downs along the way.

To help you clarify your own attitude to risk, you can seek financial advice or work out your risk profile at www.sorted.org.nz/tools/investor-kickstarter.

Note that even the lowest category does not mean a risk-free investment, and there are other risks that are not captured by this rating.

This risk indicator is not a guarantee of a fund's future performance. The risk indicator is based on the returns data for the five years to 30 September 2020. While risk indicators are usually relatively stable, they do shift from time to time. The risk indicator will continue to be updated in future fund updates.

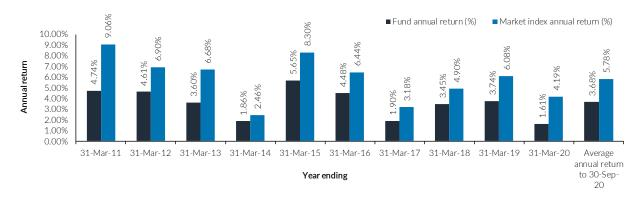
See the Product Disclosure Statement (PDS) for more information about the risks associated with investing in this fund.

#### How has the fund performed?

	Average over past 5 years	Past year
Annual return (after deductions for charges and tax)	3.38%	3.19%
Annual return (after deductions for charges but before tax)	4.72%	4.46%
Market index annual return (reflects no deduction for charges and tax)	5.24%	5.23%

The market index return is based on the S&P/NZX Investment Grade Corporate Bond Index. Additional information about the market index is available on the Forsyth Barr Investment Funds' entry on the offer register at www.business.govt.nz/disclose.





This shows the return after fund charges and tax for each of the last 10 years ending 31 March. The last bar shows the average annual return for the last 10 years, up to 30 September 2020.

Important: This does not tell you how the fund will perform in the future.

Returns in this update are after tax at the highest prescribed investor rate (PIR) of tax for an individual New Zealand resident. Your tax may be lower.

# What fees are investors charged?

Investors in the Forsyth Barr Premium Yield Fund are charged fund charges. In the year to 31 March 2020 these were:

	% of net asset value <sup>1</sup>
Total fund charges	0.82%
Which are made up of:	
Total management and administration charges including	0.82%
Manager's basic fee	0.77%
Other management and administration charges	0.05%
Total performance-based fees	0.00%
	Dollar amount per investor
Other charges	\$0.00

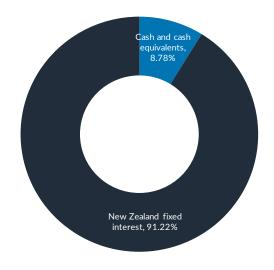
Investors are not currently charged any other fees. See the PDS for more information about fees. Small differences in fees and charges can have a big impact on your investment over the long term.

### Example of how this applies to an investor

Jane had \$10,000 in the fund at the start of the year and did not make any further contributions. At the end of the year, Jane received a return after fund charges were deducted but before tax of \$446 (that is 4.46% of her initial \$10,000). This gives Jane a total return after tax of \$319 for the year.

This shows the types of assets that the fund invests in.

#### Actual investment mix



# Target investment mix

Cash and cash equivalents	5.00%
New Zealand fixed interest	90.00%
International fixed interest	5.00%
Australasian equities	0.00%
International equities	0.00%
Listed property	0.00%
Unlisted property	0.00%
Commodities	0.00%
Other	0.00%

Top 10 investments

	Name	Percentage of fund net assets	Туре	Country	Credit rating (if applicable)
1	ANZ transactional bank account	8.78%	Cash and cash equivalents	New Zealand	AA-
2	New Zealand Local Government Funding Agency Ltd 14/04/2033 3.50%	7.48%	New Zealand fixed interest	New Zealand	AA+
3	Housing New Zealand 3.36% 12/06/2025	6.45%	New Zealand fixed interest	New Zealand	AA+
4	New Zealand Local Government Funding Agency Ltd 15/04/2027 4.50%	5.36%	New Zealand fixed interest	New Zealand	AA+
5	Housing New Zealand 2.97% 12/06/2023	4.15%	New Zealand fixed interest	New Zealand	AA+
6	New Zealand Local Government Funding Agency Ltd 15/04/2025 2.75%	3.33%	New Zealand fixed interest	New Zealand	AA+
7	Bank of New Zealand Subordinated Note 17/12/2025 5.314%	3.21%	New Zealand fixed interest	New Zealand	BBB+
8	Vector Ltd 14/03/2024 4.996%	2.24%	New Zealand fixed interest	New Zealand	BBB
9	Transpower New Zealand Limited 04/09/2025 1.735%	2.14%	New Zealand fixed interest	New Zealand	AA-
10	Housing New Zealand 3.42% 18/10/2028	1.81%	New Zealand fixed interest	New Zealand	AA+

The top 10 investments make up 44.95% of the fund.

Name	Current position	Time in current position	Previous or other current position	Time in previous or other current position
Kevin Stirrat	Director/Strategy, Wealth Management Research, Forsyth Barr Limited	1 year and 2 months <sup>2</sup>	Head of Investment Strategy, Forsyth Barr Limited	13 years and 11 months
Craig Alexander	Co-Head of Funds Management, Forsyth Barr Limited	7 years and 3 months <sup>2</sup>	Head of Fixed Interest, Tower Investments	5 years and 2 months
Jason Lindsay	Co-Head of Funds Management, Forsyth Barr Limited	1 year and 0 months <sup>2</sup>	Portfolio Manager Australasian Listed Infrastructure, ACC	6 years and 2 months
Rob Mercer	Director/Equities, Wealth Management Research, Forsyth Barr Limited	1 year and 2 months <sup>2</sup>	Head of Private Wealth Research, Forsyth Barr Limited	7 years and 2 months
Neil Paviour-Smith	Director	12 years and 7 months <sup>2</sup>	Managing Director, Forsyth Barr Limited (current)	19 years and 9 months

# Further information

You can also obtain this information, the PDS for the Forsyth Barr Investment Funds, and some additional information from the offer register at www.business.govt.nz/disclose.

<sup>&</sup>lt;sup>1</sup> Including GST.

<sup>&</sup>lt;sup>2</sup> These personnel are employees of Forsyth Barr Limited, which carries out investment management and daily administration of the Forsyth Barr Investment Funds (and is an authorised body under our licence as a manager of registered schemes).

# Forsyth Barr NZ Fixed Interest Fund Forsyth Barr Investment Funds Fund Update as at 30 September 2020

This fund update was first made publicly available on 28 October 2020.

## What is the purpose of this update?

This document tells you how the Forsyth Barr NZ Fixed Interest Fund has performed and what fees were charged. The document will help you to compare the fund with other funds. Forsyth Barr Investment Management Limited prepared this update in accordance with the Financial Markets Conduct Act 2013. This information is not audited and may be updated.

## Description of this fund

The Forsyth Barr NZ Fixed Interest Fund invests in selected New Zealand dollar denominated fixed interest assets. We aim for positive long-term returns. These kinds of investments will typically have low levels of movement up and down in value.

Total value of the fund	\$29,446,793
The date the fund started	26 June 2008

#### What are the risks of investing?

Risk indicator for Forsyth Barr NZ Fixed Interest Fund:

Lower risk Higher risk

1 2 3 4 5 6 7

Potentially lower returns Potentially higher returns

The risk indicator is rated from 1 (low) to 7 (high). The rating reflects how much the value of the fund's assets goes up and down. A higher risk generally means higher potential returns over time, but more ups and downs along the

To help you clarify your own attitude to risk, you can seek financial advice or work out your risk profile at www.sorted.org.nz/tools/investor-kickstarter.

Note that even the lowest category does not mean a risk-free investment, and there are other risks that are not captured by this rating.

This risk indicator is not a guarantee of a fund's future performance. The risk indicator is based on the returns data for the five years to 30 September 2020. While risk indicators are usually relatively stable, they do shift from time to time. The risk indicator will continue to be updated in future fund updates.

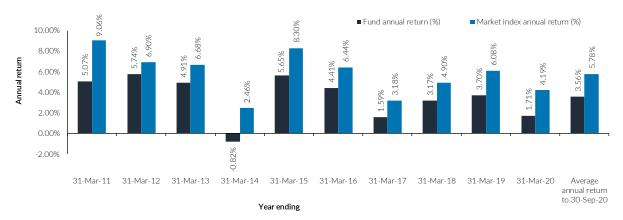
See the Product Disclosure Statement (PDS) for more information about the risks associated with investing in this fund

#### How has the fund performed?

	Average over past 5 years	Past year
Annual return (after deductions for charges and tax)	3.24%	3.24%
Annual return (after deductions for charges but before tax)	4.51%	4.52%
Market index annual return (reflects no deduction for charges and tax)	5.24%	5.23%

The market index return is based on the S&P/NZX Investment Grade Corporate Bond Index. Additional information about the market index is available on the Forsyth Barr Investment Funds' entry on the offer register at www.business.govt.nz/disclose.





This shows the return after fund charges and tax for each of the last 10 years ending 31 March. The last bar shows the average annual return for the last 10 years, up to 30 September 2020.

Important: This does not tell you how the fund will perform in the future.

Returns in this update are after tax at the highest prescribed investor rate (PIR) of tax for an individual New Zealand resident. Your tax may be lower.

# What fees are investors charged?

Investors in the Forsyth Barr NZ Fixed Interest Fund are charged fund charges. In the year to 31 March 2020 these were:

	% of net asset value <sup>1</sup>
Total fund charges	0.82%
Which are made up of:	
Total management and administration charges including	0.82%
Manager's basic fee	0.77%
Other management and administration charges	0.05%
Total performance-based fees	0.00%
	Dollar amount per investor
Other charges	\$0.00

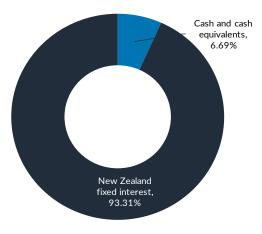
Investors are not currently charged any other fees. See the PDS for more information about fees. Small differences in fees and charges can have a big impact on your investment over the long term.

#### Example of how this applies to an investor

Jane had \$10,000 in the fund at the start of the year and did not make any further contributions. At the end of the year, Jane received a return after fund charges were deducted but before tax of \$452 (that is 4.52% of her initial \$10,000). This gives Jane a total return after tax of \$324 for the year.

This shows the types of assets that the fund invests in.

#### Actual investment mix



# Target investment mix

Cash and cash equivalents	5.00%
New Zealand fixed interest	90.00%
International fixed interest	5.00%
Australasian equities	0.00%
International equities	0.00%
Listed property	0.00%
Unlisted property	0.00%
Commodities	0.00%
Other	0.00%

Top 10 investments

	Name	Percentage of fund net assets	Туре	Country	Credit rating (if applicable)
1	Housing New Zealand 3.36% 12/06/2025	7.92%	New Zealand fixed interest	New Zealand	AA+
2	New Zealand Local Government Funding Agency Ltd 14/04/2033 3.50%	7.75%	New Zealand fixed interest	New Zealand	AA+
3	ANZ transactional bank account	6.69%	Cash and cash equivalents	New Zealand	AA-
4	New Zealand Local Government Funding Agency Ltd 15/04/2025 2.75%	5.71%	New Zealand fixed interest	New Zealand	AA+
5	Housing New Zealand 3.42% 18/10/2028	5.40%	New Zealand fixed interest	New Zealand	AA+
6	Housing New Zealand 2.97% 12/06/2023	3.42%	New Zealand fixed interest	New Zealand	AA+
7	Bank of New Zealand Subordinated Note 17/12/2025 5.314%	3.21%	New Zealand fixed interest	New Zealand	BBB+
8	New Zealand Local Government Funding Agency Ltd 15/04/2027 4.50%	2.92%	New Zealand fixed interest	New Zealand	AA+
9	New Zealand Local Government Funding Agency Ltd 14/04/2022 2.75%	2.68%	New Zealand fixed interest	New Zealand	AA+
10	Meridian Energy Limited 27/06/2025 4.21%	2.56%	New Zealand fixed interest	New Zealand	BBB+

The top 10 investments make up 48.26% of the fund.

Name	Current position	Time in current position	Previous or other current position	Time in previous or other current position
Kevin Stirrat	Director/Strategy, Wealth Management Research, Forsyth Barr Limited	1 year and 2 months <sup>2</sup>	Head of Investment Strategy, Forsyth Barr Limited	13 years and 11 months
Craig Alexander	Co-Head of Funds Management, Forsyth Barr Limited	7 years and 3 months <sup>2</sup>	Head of Fixed Interest, Tower Investments	5 years and 2 months
Jason Lindsay	Co-Head of Funds Management, Forsyth Barr Limited	1 year and 0 months <sup>2</sup>	Portfolio Manager Australasian Listed Infrastructure, ACC	6 years and 2 months
Rob Mercer	Director/Equities, Wealth Management Research, Forsyth Barr Limited	1 year and 2 months <sup>2</sup>	Head of Private Wealth Research, Forsyth Barr Limited	7 years and 2 months
Neil Paviour-Smith	Director	12 years and 7 months <sup>2</sup>	Managing Director, Forsyth Barr Limited (current)	19 years and 9 months

# **Further information**

You can also obtain this information, the PDS for the Forsyth Barr Investment Funds, and some additional information from the offer register at www.business.govt.nz/disclose.

<sup>&</sup>lt;sup>1</sup> Including GST.

<sup>&</sup>lt;sup>2</sup> These personnel are employees of Forsyth Barr Limited, which carries out investment management and daily administration of the Forsyth Barr Investment Funds (and is an authorised body under our licence as a manager of registered schemes).