Forsyth Barr Premium Yield Fund Forsyth Barr Investment Funds Fund Update as at 31 December 2019


This fund update was first made publicly available on 12 February 2020.

What is the purpose of this update?

This document tells you how the Forsyth Barr Premium Yield Fund has performed and what fees were charged. The document will help you to compare the fund with other funds. Forsyth Barr Investment Management Limited prepared this update in accordance with the Financial Markets Conduct Act 2013. This information is not audited and may be updated.

Description of this fund

The Forsyth Barr Premium Yield Fund invests in selected New Zealand and international fixed interest assets; typically, the fund is close to fully invested in New Zealand fixed interest assets. We aim for positive long-term returns. These kinds of investments will typically have low levels of movement up and down in value.



What are the risks of investing?

Risk indicator for Forsyth Barr Premium Yield Fund: Lower risk Higher risk



The risk indicator is rated from 1 (low) to 7 (high). The rating reflects how much the value of the fund's assets goes up and down. A higher risk generally means higher potential returns over time, but more ups and downs along the way.

To help you clarify your own attitude to risk, you can seek financial advice or work out your risk profile at www.sorted.org.nz/tools/investor-kickstarter.

Note that even the lowest category does not mean a risk-free investment, and there are other risks that are not captured by this rating.

This risk indicator is not a guarantee of a fund's future performance. The risk indicator is based on the returns data for the five years to 31 December 2019. While risk indicators are usually relatively stable, they do shift from time to time. The risk indicator will continue to be updated in future fund updates.

See the Product Disclosure Statement (PDS) for more information about the risks associated with investing in this fund.

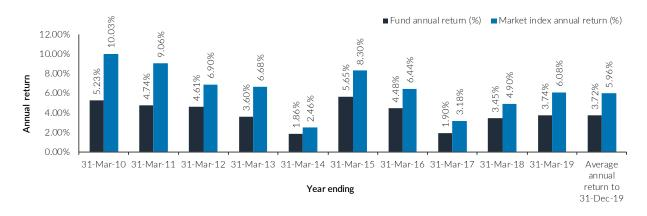
How has the fund performed?

	Average over past 5 years	Past year
Annual return (after deductions for charges and tax)	3.37%	3.41%
Annual return (after deductions for charges but before tax)	4.71%	4.73%
Market index annual return (reflects no deduction for charges and tax)	5.15%	5.32%

The market index return is based on the S&P/NZX Investment Grade Corporate Bond Index. Additional information about the market index is available on the Forsyth Barr Investment Funds' entry on the offer register at www.business.govt.nz/disclose.

🔅 FORSYTH BARR

Annual return graph



This shows the return after fund charges and tax for each of the last 10 years ending 31 March. The last bar shows the average annual return for the last 10 years, up to 31 December 2019.

Important: This does not tell you how the fund will perform in the future.

Returns in this update are after tax at the highest prescribed investor rate (PIR) of tax for an individual New Zealand resident. Your tax may be lower.

What fees are investors charged?

Investors in the Forsyth Barr Premium Yield Fund are charged fund charges. In the year to 31 March 2019 these were:

	% of net asset value ¹
Total fund charges	0.81%
Which are made up of:	
Total management and administration charges including	0.81%
Manager's basic fee	0.76%
Other management and administration charges	0.05%
Total performance-based fees	0.00%
	Dollar amount per investor
Other charges	\$0.00

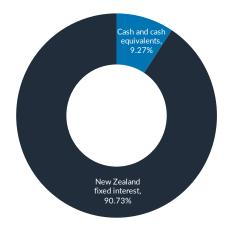
Investors are not currently charged any other fees. See the PDS for more information about fees. Small differences in fees and charges can have a big impact on your investment over the long term.

Example of how this applies to an investor

Jane had \$10,000 in the fund at the start of the year and did not make any further contributions. At the end of the year, Jane received a return after fund charges were deducted but before tax of \$473 (that is 4.73% of her initial \$10,000). This gives Jane a total return after tax of \$341 for the year.

What does the fund invest in?

This shows the types of assets that the fund invests in.



Actual investment mix

Target investment mix

Cash and cash equivalents	5.00%
New Zealand fixed interest	90.00%
International fixed interest	5.00%
Australasian equities	0.00%
International equities	0.00%
Listed property	0.00%
Unlisted property	0.00%
Commodities	0.00%
Other	0.00%

Top 10 investments

	Name	Percentage of fund net assets	Туре	Country	Credit rating (if applicable)
1	ANZ transactional bank account	6.56%	Cash and cash equivalents	New Zealand	AA-
2	New Zealand Local Government Funding Agency Ltd 14/04/2033 3.50%	4.42%	New Zealand fixed interest	New Zealand	AA+
3	New Zealand Local Government Funding Agency Ltd 15/04/2025 2.75%	3.80%	New Zealand fixed interest	New Zealand	AA+
4	New Zealand Local Government Funding Agency Ltd 15/04/2027 4.50%	3.54%	New Zealand fixed interest	New Zealand	AA+
5	Bank of New Zealand Subordinated Note 17/12/2025 5.314%	2.77%	New Zealand fixed interest	New Zealand	BBB+
6	Vector Ltd 14/03/2024 4.996%	2.66%	New Zealand fixed interest	New Zealand	BBB
7	Housing New Zealand 3.36% 12/06/2025	2.51%	New Zealand fixed interest	New Zealand	AA+
8	Port of Tauranga Limited 4.792% 29/01/2021	2.41%	New Zealand fixed interest	New Zealand	BBB+
9	Mercury NZ Limited 11/02/2020 8.21%	2.38%	New Zealand fixed interest	New Zealand	BBB+
10	Transpower New Zealand Ltd 30/06/2022 4.30%	2.03%	New Zealand fixed interest	New Zealand	AA-

The top 10 investments make up 33.08% of the fund.

Key personnel

Name	Current position	Time in current position	Previous or other current position	Time in previous or other current position
Kevin Stirrat	Director/Strategy, Wealth Management Research, Forsyth Barr Limited	0 years and 5 months ²	Head of Investment Strategy, Forsyth Barr Limited	13 years and 11 months
Craig Alexander	Co-Head of Funds Management, Forsyth Barr Limited	6 years and 6 months ²	Head of Fixed Interest, Tower Investments	5 years and 2 months
Jason Lindsay	Co-Head of Funds Management, Forsyth Barr Limited	0 years and 3 months ²	Portfolio Manager Australasian Listed Infrastructure, ACC	6 years and 2 months
Rob Mercer	Director/Equities, Wealth Management Research, Forsyth Barr Limited	0 years and 5 months ²	Head of Private Wealth Research, Forsyth Barr Limited	7 years and 2 months
Neil Paviour-Smith	Director	11 years and 10 months ²	Managing Director, Forsyth Barr Limited (current)	19 years and 0 months

Further information

You can also obtain this information, the PDS for the Forsyth Barr Investment Funds, and some additional information from the offer register at www.business.govt.nz/disclose.

Notes

¹ Including GST.

² These personnel are employees of Forsyth Barr Limited, which carries out investment management and daily administration of the Forsyth Barr Investment Funds (and is an authorised body under our licence as a manager of registered schemes).